Reference Genomes A Molecular Foundation for Modern Biology

Applications and Impacts of Reference Genomes

Once upon a time, researchers believed that sequencing the human genome—or any genome, really—would unlock all of our biological secrets. Today we know better. "The genome is only the beginning," goes the familiar refrain. And in most cases, obtaining a reference genome is the beginning.

As its name suggests, a reference genome is essentially the working genome sequence of a given organism—a molecular yardstick against which other sequences can be measured (though it may in fact represent the contributions of several distinct individuals). From resequencing to trait mapping, phylogenenetics to microbial forensics, reference genomes provide the foundation upon which future genomics datasets can build. After all, how can you



discern variation without a reference against which to compare it?

Applications run the gamut from basic science to medicine to agriculture. Researchers at the University of Michigan and in China used the draft genome of the giant panda to probe its switch from a carnivorous to

herbivorous lifestyle, while researchers in the United States and Mexico are using the maize reference genome to study the plant family's genetic diversity and domestication. At the University of California, Berkeley, researchers used 27 reference genomes to study the evolution of social behavior in the honeybee, and an international team of scientists sequencing the domestic turkey (*Meleagris gallopavo*) used the chicken and zebra finch genomes to address the evolution of birds.

From St. Louis to Boston, Cambridgeshire to Shenzhen, sequencing factories armed with dozens of state-of-the-art next generation instruments are cranking out sequences to the tune of terabases-the equivalent of several hundred human genomes-every day. Much of that work revolves around reference genomes, whether de novo sequencing of an organism for the first time, or resequencing to identify diversity and map loci of interest.

To date, researchers have compiled complete reference genomes for well over 1,000 organisms (see graphic below). The NCBI's Genome Project lists 1,613 complete microbial sequences, plus 40 eukaryotes. Another 1,121 eukaryotic projects are listed as either draft assemblies or works-in-progress.



Selected Genome **Sequencing Projects**

Many one-off genome projects are under way, but a few particularly ambitious ones aim to sequence multiple organisms. Here we highlight four such efforts.



Genome 10K Project (G10K)

The G10K Project will sequence some 16,203 vertebrate genomes, a "genomic zoo" representing at least one member of each vertebrate genus. The first 101 species have already been announced.

genome10k.soe.ucsc.edu



1000 Plant & Animal (1000P&A) **Reference Genomes Project**

The BGI-initiated project focuses on "1,000 economically and cientifically important olant/animal species." Fifty have been completed, another 100 are in progress.

ldl.genomics.cn/page/pa-research.jsp

Their potential impact could be wide reaching. Consider the human reference genome, which has provided the molecular foundation for studies of human variation (for instance, the 1000 Genomes Project), disease gene mapping (Miller syndrome), and evolution (comparative genomics of the Neandertal genome).

In agriculture, reference genomes could drive the development of drought- or pest-resistant plants as well as more robust and nutritious crops. Animal breeders can mine reference genomes to better understand inter- and intra-species diversity, while drug developers can better stratify patient populations in clinical trials and, ultimately, for the delivery of more personalized therapies.

First, though, researchers need to sequence the genomes. Driven by technology improvements and falling costs, large-scale efforts to do just that are under way. For the broader scientific community, such efforts will be invaluable. And, like the human genome itself, they are only the beginning.

> 1,608 instruments worldwide in 529 sequencing centers in 44 countries on 6 continents



5,000 Insect (i5K) and Other Arthropod Genome Initiative

The Arthropod Genomic Consortium will target 5,000 insects with agricultural, medical, or research significance. So far, 76 have been proposed.

arthropodgenomes.org/wiki/i5K



Ten Thousand Microbial (10K M) **Genomes Project**

Zeb 1.4

This BGI-led project is sequencing microbes rom habitats as diverse as earth, air, glaciers, and hot springs. Their goal is the development of a genomic encyclopedia of microorganisms in China. Over 1,200 have been completed to date.

ldl.genomics.cn/page/M-research.jsp

Between falling per-base costs and ever-more-widespread adoption of next generation sequencing instrumentation, sequencing a DNA genome is no longer as daunting. As the Genome 10K Community of Scientists wrote in 2009, "The bold insight behind the success of the human genome project was that, although vast, the roughly 3 billion letters of digital information specifying the total genetic heritage of an individual is finite and might, with dedicated resolve, be brought within the reach of our technology."

That doesn't mean the challenges are gone. Suppose your organism's genome contains three billion base pairs. That's six billion nucleotides when you factor in both maternal and paternal chromosomes. Yet it's not enough to read each of those bases only once; between error rates, experimental biases, and sequence polymorphisms, the sequence must be read again and again to make sure it's correct, like a copyeditor proofreading a document. A complete sequencing effort might require reading each base an average of, say, 20 to 40 times (that is, to 20x to 40x read depth). To saturate the genome-to read every base confidently-you're looking at sequencing on average at least 120 billion bases per individual. All those As, Cs, Gs, and Ts have to be quality controlled, stored, analyzed, copied, annotated, and compared—all of which takes information technology infrastructure, storage space, and considerable human and financial resources. How many resources? There's no hard and fast rule, but a good rule of thumb is: For every dollar spent on sequencing hardware, expect to spend at least that amount on informatics.

Base Count

Center

BGI Wellcome Trust

Sanger Institute The Genome Institute

at Washington University

It Takes a Village

The typical data workflow in reference genome construction involves three steps: assembly (aligning the short sequencing reads into "contigs"), annotation (gene and regulatory element identification and function prediction), and analysis (such as phylogenetic analysis or whole-genome alignment).

Dedicated sequencing centers have sizable staffs and resources dedicated to these informatics tasks. Yet between new sequencing technologies and evolving analytical tools, even these experts can have trouble staying current. For instance, the SEQanswers software wiki (SEQanswers.org/wiki/SEQAnswers) lists some 55 programs dedicated to the task of genome assembly alone (out of 409 applications overall). The problem is such that in late 2010 the bioinformatics community held the first "Assemblathon," a sort of genome assembly competition whose goal is to encourage scientists to produce novel computational solutions that address informatics challenges. A second Assemblathon is slated for mid-2011.

Indeed, in the genomics era, it takes a village. Efforts such as SEQanswers.com provide a forum for debate and answering questions, while organism-specific databases like WormBase, FlyBase, SilkDB, and The Arabidopsis Information Resource (TAIR) provide a central online meeting hall for an organism's research community to collectively probe, annotate, and aggregate everything from SNPs and RNAi data to gene expression and literature resources. The Ensembl project has built genome databases for over 50 organisms, from alpaca to zebrafish. Now BGI is getting in on the act, with a plan to automatically generate and seed databases for every organism it sequences.

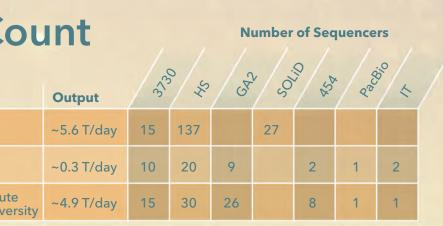
Online Resources

1000 Genomes Project – 1000genomes.org NCBI Genome Project – ncbi.nih.gov/genomeprj Wormbase – wormbase.org Flybase – flybase.org



Drowning in Data

ll those As, Cs, Gs, and Ts have to be quality controlled, stored, analyzed, copied, annotated, and compared



KEY: T = terabases; 3730 = Applied Biosystems/Life Technologies 3730 capillary sequencer; HS = Illumina HiSeq 2000; GA2 = Illumina Genome Analyzer II; SOLiD = Life Technologies SOLiD; 454 = Roche/454 Life Sciences Genome Sequencer; PacBio = Pacific Biosciences PacBio RS; IT = Ion Torrent/Life Technologies Personal Genome Machine

> For the rest of the scientific community, there's no shortage of free tools, from single-purpose software like BGI's SOAPdenovo assembler, to integrated suites like Penn State University's Galaxy, to do-it-yourself virtual bioinformatics machines like CloudBioLinux. Or, for a more polished approach, there are fee-based cloud services like DNAnexus. Either way, the research community can help fill the knowledge gaps.

> > SilkDB – silkworm.genomics.org.cn TAIR – arabidopsis.org SEQanswers – seqanswers.com Ensembl – ensembl.org

Produced by the Science/AAAS Business Office



华大基因 Premier Scientific Partner

de novo

genome map.

Whole Genome Resequencing

> Exome Sequencing

Target Region Sequencing

RNA-Seq

Epigenomics

Metagenomics

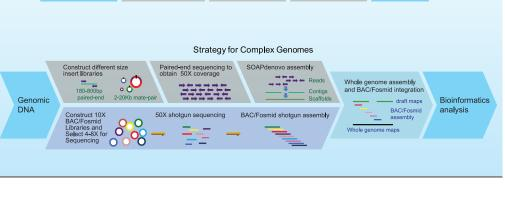
Proteomics



Complex Genome* Genome Characteristics Common Genome Haploid or homozygous diploid Heterozygous diploid or polyploid Chromosomes ploidy Heterozygosity rate < 0.5% > 0.5% GC content 35% ~ 65% < 35% or > 65% Repeats content > 50% < 50% \star All conditions need to be fulfilled. \star \star At least one of the conditions need to be fulfilled. Strategy for Common Genomes

de novo sequencing aims to sequence a species afresh from the beginning without referencing any previous sequencing data of the species. Based on the


genome characteristics, two different strategies are used to obtain the whole

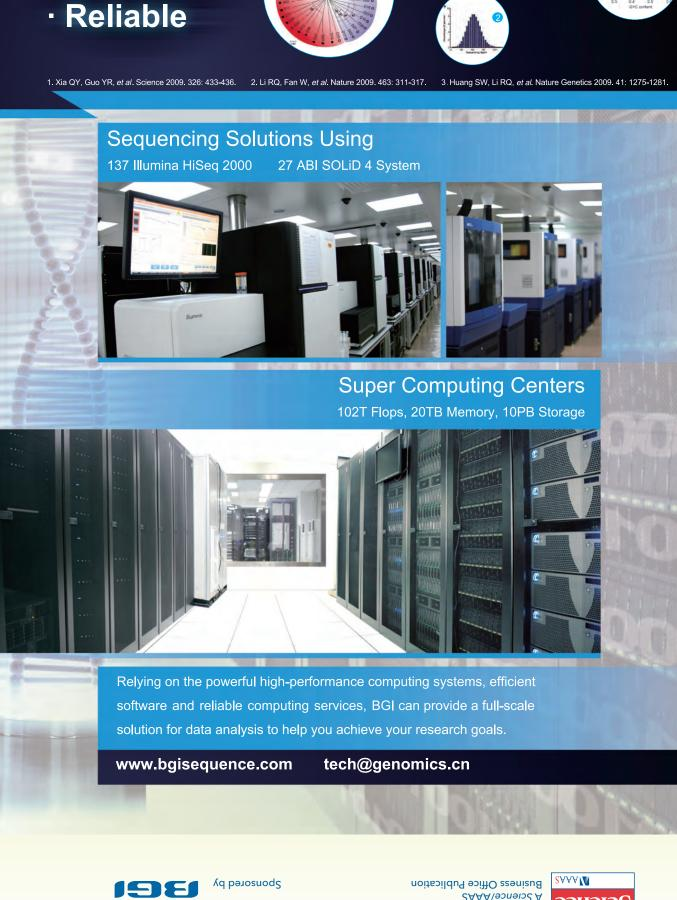


Bioinformatics Analysis

- Genome analysis: GC content, sequence depth distributions, evaluation of assembled genome.
- Genome annotation: repeat sequence, ncRNA annotation, gene structure prediction, gene function annotation.
- Comparative genomics and evolution analysis: orthologous gene clusters, phylogenetic analysis, whole genome alignment, segmental duplication, conserved element.

pninnipaa aht si Reference Genome





• Accurate

Efficient

因基大半

Commercial Editor, Science Sean Sanders, PH.D. comparisons between and amongst species, offers a deeper and richer understanding of the world we live in. Whatever the reason, the sequencing of reference genomes provides us with a new way to see life and, through of endangered species, like pandas and polar bears, in captivity. virulence factors carried by microbes. For others, the motivation is sustainability; for example, enabling the breeding Often the drivers are economic, such as understanding pest or pesticide resistance in plants, or medical, as with

imperative for scientific inquiry to thrive.

the creation of a firm foundation of knowledge is often small, are based on and build upon the work of others. Indeed, are very rare. Almost all research breakthroughs, both big and Scientific discoveries made completely de novo-out of thin air-

Publication date: July 8, 2011

Referenter Foundation for Modern Biology A Molecular Foundation for Modern Biology

years to complete now takes only a few days. imagined that 20 years later, through advances in sequencing technology and data analysis, what previously took 13 they saw the potential that this knowledge would open up. It's unlikely that even the most optimistic proponents some were skeptical that it was even possible. Many, however, believed that it was worth pursuing, perhaps because an example. The sequencing of all 3 billion base pairs of the first human genome was a mammoth undertaking; G, C, and T bases—can encode all the instructions necessary to create life in all its forms. Take the human genome as This holds true in the field of genomics, where one strives to tease out how a genome-a relatively simple string of A,

.ANG lettal DNA. human, at least at a genetic level, through comparisons with our closest ape relatives and even with fragments of populations (like those with a predisposition to certain diseases). It also allowed us to investigate what makes us as a baseline to compare and contrast their own sequencing data collected from different populations, or segments of is the second of the second encoded by our DNA (closer to 30,000 than the predicted 100,000), but it also provided a much-needed template on analysis of this genome clarify some previously erroneous guesswork, for example, regarding the number of genes Completing a draft of the human genome provided the research community with a valuable prize. Not only did

pursued for numerous other creatures with whom we share the planet. The motivators for such research are multifold. Today, as hundreds, perhaps thousands, of human genomes are being sequenced, reference genomes are also being

Writer: Jeffrey Perkel, PH.D. • Illustrator/Designer: Mica Duran, M.S., C.M.I. • Editor: Sean Sanders, PH.D.



